# PureTec

Compressed air filtration





## **PureTec**

Modern industrial processes are reaching ever higher levels of sophistication, and their Compressed Air networks require ever higher air purity levels; the consequences of inadequate or low efficiency filtration are increased downtime, high maintenance costs and reduced product quality. MTA's PureTec filters avoid these undesired consequences, offering guaranteed and lab tested filtration efficiency levels within an extensive range which satisfies all individual User needs.



## A complete range for all your filtration needs

#### **PureTec HEF** (threaded aluminium)

The HEF range covers air flows from 1.0 to 46 m<sup>3</sup>/min. The extremely durable housing ensures years of trouble free operation what ever the conditions, thanks to standard anodization treatment. Numerous accessories simplify installation and operation, whilst the "CleanFit" design allows easy element substitution.



#### PureTec B (flanged carbon steel)

Designed for higher air flows (da 52 a 550 m³/min), PureTec B filters feature a multi-element design offering maximum filtration surface area for lowest pressure drops within a compact housing. Element access is simplified thanks to the light-weight top access flange.



#### PureTec HEF/50 and F (filters for high pressure)

The filters PureTec HEF/50 and the filetrs F complete the range of products MTA for compressed air, allowing applications that require high levels of pressure. The filters HEF/50 (2,9 to 32,2 m³/min) are made of aluminum and can operate up to a pressure of 50 barg. The filters F (12,6 to 37,5 m³/min) are made of carbon steel and can operate at pressures up to 40 barg.



#### PureTec for special applications

Customer specific versions are also available, including stainless steel housings (AISI 304 or 316) for aggressive gases, versions for special gases and special approvals (ASME). Versions are available for high-

er pressure (up to 400 barg).





## Why quality filtration?

Modern industrial applications require ever higher quality air. Applications such as pneumatic automation, electronics, pharmaceutical and food industries, to name just a few, are becoming ever more sophisticated and require ever greater levels of air purity.

The level of atmospheric contamination that can be found in air typically amounts to as much as 140 million particles per cubic metre. About 80% of these are smaller than 2 microns in size, and therefore pass through the air compressor's air intake filter and pass into the compressed air network itself. When compressed to a pressure of 7 barg the number of particles contained in the compressed air reaches 1120 million per cubic metre.

As if this were not bad enough, further impurities are added to the compressed air:

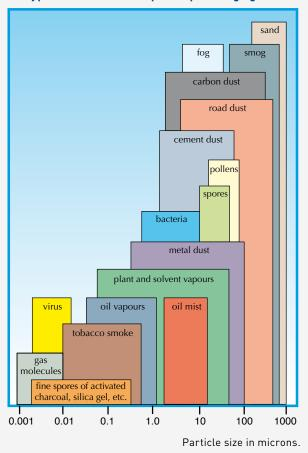
- Water vapour, which will condense to a liquid within the compressed air circuit.
- Oil vapour and air-borne oil particles produced during the compression process itself.
- Solid contaminants produced by the compressed air distribution network.

Failure to efficiently remove these impurities will lead to serious consequences, including:

- Increased maintenance costs.
- Interruptions in the production process.
- Costly tool wear.
- Damaged finished products.

All this can simply be avoided by the PureTec professional grade compressed air filters. PureTec has been designed to offer years of guaranteed high efficiency filtration in even the harshest conditions, safeguarding the User from the costly consequences of unfiltered or poorly filtered compressed air.


#### Type and size of atmospheric polluting agents



## Quality housings

PureTec HEF are designed for demanding conditions. All aluminum bodies are subjected to ANODIZATION treatment, a very resistant process that leads to the formation of a protective surface able to prolong the life of the body. The absence of the risk of detachment of the surface particles, determines a better air quality and reduces the risk of obstruction of the discharge.

standard filter The process of degreasing at a high temperature, the antioxidant and the passivation treatment to which all bodies are subjected, further improves the resistance. The polyester powder coating provides years of perfect service.



## **Quality Elements**

Where most filters rely only on the filter media, MTA adds an extra layer of non-woven fabric, which is laminated to the filter media itself. The pulsations and pressure changes which filter elements are subject to risk damaging the media; by adding the non-woven fabric layer MTA adds significant extra strength, ensuring element integrity and, as a consequence, the quality of the compressed air itself.



The glass microfibre filter media offers filtration in accordance to ISO standards; the media is tested to ensure its efficiency. Corrosion resistant materials and stainless steel support cylinders (with wide spacing for minimal pressure drops) ensure the element remains integral over its entire working life. 4 filtration grades are offered, including 2 coalescing and an activated carbon grade.





## Easy to use and maintain

#### **CLEANFIT** element installation:

CLEANFIT (standard on HEF005-070) greatly simplifies element substitution. Simply place the element in the bowl and screw the bowl onto the head; the element will position itself into its guide in the head, with an 0-ring ensuring a tight fit. The advantages are multiple:

**No dirty hands –** Used elements are covered in oil; with CLEANFIT there is no need to touch the element itself during substitution.

**Quick substitution** – CLEANFIT drastically reduces the time needed to substitute an element.

**Reduced installation space** – Given that CLEANFIT does not require a tie-rod, so the space required below the filter is notably reduced. PureTec can thus be installed in very limited spaces.





**Audible warning -** An orifice within the filter housing itself warns the User if the bowl has not been tightened enough during element substitution, or if the bowl is being removed whilst the filter is still under pressure.

**Multiple installation kits** – A complete range of accessories and kits ensures that PureTec can easily be installed in all situations.

**Designed for the vigors of industrial use** – The durable housing and quality elements ensure years of optimum filtration in even the most harsh conditions.

## Options and accessories

#### Mounting kits

#### In-series kits 2S - 2M - 3S - 3M

- available for the installation of either 2 filters or 3 filters in series, reducing both installation times and costs (HEF005-70).

### Wall mounting kits WS - WM

- allow the filter to be wall mounted, and are compatible with the in-series mounting kits (HEF005-070).



#### **Element monitors**

PDI 16: clogging indicator.

**MDA 60:** aluminum differential pressure gauge.

MDM 60C: magnetic differential pressure gauge with free contact alarm.

MDM 60E: magnetic differential pressure gauge with alarm led. MDH 50: differential pressure gauge with maximum operating pressure of 50 barg.

#### Condensate drains

Internal float – zero-loss design, fits inside the housing. External float – zero-loss, no power supply required. Timed – safe and reliable. Electronic – zero-loss, very reliable, alarm security. Manual – for Grade A filters.





#### **Element Filtration Grades**

Filtration grade						
type						
application						
maximum	micron					
particle size	ISO Class (**)					
maximum oil	mg/m³					
concentration	ISO Class (**)					
temperature limit	min/max °C					

(\*) The grade A filters must always be (\*\*) ISO 8573.1

#### Applications by Filtration Gr

Application	is by Filli alion of
Application	Configuration
dust filtration	
general purpose	• • • • • • • • • • • • • • • • • • •
fine filtration	• • • • • • • • • • • • • • • • • • •
oil free	
critical applications	
enhanced dew points	P M S Ads. dyyer

Complete your compressed separators, filters, adsorption

Р	М	S	A
pre-filter	coalescing	coalescing	activted carbon
general purpose	fine	oil-free	critical applications
3	0,1	0,01	N.A.
3	2	1	-
N.A.	0,1	0,01	0,005
N.A.	2	1	1 (*)
1,5° / 65°C	1,5° / 65°C	1,5°/65°C	1,5° / 45°C

preceded by a grade S filter.

#### ade

Typical	appl	icat	ions

dry particle removal, dust filtration, adsorption dryer post-filter, low pressure dust filtration

pre-filtration for refrigeration dryers, general purpose filtration, vacuum pump pre-filtration, air blowers, bulk removal of liquids & solids, pneumatic tools

offshore, pneumatic tools & controls, sand blasting, air conveyors, shipyards, metal working, compressed air motors, sand blasting equipment, vacuum pump post-filtration, surface treatment

pre-filtration for adsorption dryers, instrumentation, pneumatic bearings, fine pneumatic tools, air logistics, air conveyors, spray painting processes, air gauging

pharmaceutical, medical, critical instrumentation, air conveyors, pneumatic equipment, surface treatment, film processing, vacuum pump post-filtration, compressed air motors, offshore, shipyards, production & packaging & transport in breweries & dairies & food/drink industries, removal of taste/smell/oil vapour, non-critical breathing air applications, sand blasting processes

electronics, cosmetics, pharmaceutical, hospitals, aviation, automotive, plastics, refineries, railways, textiles, food/drink, dairies, breweries, chemical. (Certain applications also require grade A filtration downstream).

#### Filter Housings

Model	Nominal air flow (1) (2)		(1) (2) operating pressure			Air Dimensions (mm)						
	m³/h	m³/min	(bar)		Α	B	C	D	(kg)	n° / model		
HEF 005	60	1,0	16	3/8"	187	88	20	60	0,7	06050		
HEF 007	78	1,3	16	1/2"	187	88	20	60	0,7	07050		
HEF 010	120	2,0	16	3/4"	257	88	20	80	0,8	14050		
HEF 018	198	3,3	16	1"	263	125	32	100	1,8	12075		
HEF 030	335	5,6	16	1"	363	125	32	120	2,5	22075		
HEF 047	510	8,5	16	1 1/2"	461	125	32	140	2,5	32075		
HEF 070	780	13,0	16	1 1/2"	640	125	32	160	3,2	50075		
HEF 094	1000	16,7	16	2"	684	163	43	520	5,1	51090		
HEF 150	5 <b>0</b> 1500 25,0 16		16	2"	935	163	43	770	7,1	76090		
HEF 175	1680	28,0	16	2 1/2"	935	163	43	770	6,9	76090		
B 310	3120	52	16	DN125	500	1654	304	1000	120	2/76090		
B 460	4620	77	16	DN125	500	1654	304	1000	120	3/76090		
B 660	6600	110	16	DN150	640	1680	330	1000	156	4/76090		
B 900	9000	150	16	DN200	790	1785	360	1000	220	6/76090		
B 1350	13500	225	16	DN250	840	2165	530	1200	300	9/76090		
B 1800	18000	300	16	DN300	950	2225	585	1300	416	12/76090		
B 2400	24000	400	16	DN350	1100	2266	626	1300	617	16/76090		
B 3300	33000	550	16	DN400	1200	2315	675	1400	776	22/76090		
HEF 007/50	171	2,9	50	1/2"	250	110	30	80	2,1	HF 6060		
HEF 010/50	270	4,5	50	3/4"	250	110	30	90	2,1	HF 7060		
HEF 018/50	493	8,2	50	1"	250	110	30	140	2,1	HF 12060		
HEF 047/50	681	11,3	50	1 1/2"	535	160	45	260	9,5	HF 22090		
HEF 070/50	966	16,1	50	1 1/2"	535	160	45	360	9,5	HF 32090		

- Nominal air flows for HEF, B filters refer to FAD conditions, 20 °C, 1 bar(A), and 7 barg operating pressure. For differing operating pressures apply the correction factors from the below table.
  Nominal air flows for HEF/50 bar refer to FAD conditons, 20 °C, 1 bar(A) and working pressure between 17 and 50
- (2) Nominal air flows for HEF/50 bar refer to FAD conditions, 20 °C, 1 bar(A) and working pressure between 17 and 50 bar(g); the air flow remains unchanged within the full range of pressures for which the filter is designed. Filtration efficiency is in accordance to ISO 8573.1. On request are available filters for high operating pressure and with different materials.

#### Air flow correction factors for differing operating pressures for HEF and B filters:

Pressure (barg)	1	2	3	4	5	6	7	8	9	10	11	12	13	14	15	16
Correction factor	0,25	0,38	0,50	0,63	0,75	0,88	1,00	1,13	1,25	1,38	1,50	1,63	1,75	1,88	2,00	2,13

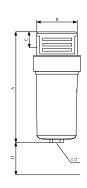
#### Air flow correction factors for differing operating pressures for HEF/50 bar filters:

Pressure (barg)	1	2	3	4	5	6	7	8	9	10	11	12	13	14	15	16
Correction factor	0,11	0,17	0,22	0,28	0,33	0,39	0,44	0,50	0,56	0,61	0,67	0,72	0,78	0,83	0,89	0,94

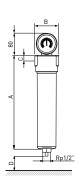
#### Pressure drops for HEF, B, HEF/50 bar filters:

Filter element grade	Р	М	S	А
Rated initial pressure drops dried/humid filter	0,01/0,02	0,05 / 0,12	0,08 / 0,19	0,06/-

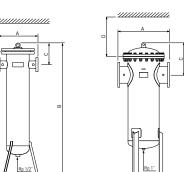
#### HEF 007/50 - HEF 070/50



#### HEF 005-175



#### B 310 - 900



B 1350 - B 3300







air treatment system with MTA aftercoolers, dryers, drains, oil-water separators and chillers.



M.T.A. S.p.A.

Viale Spagna, 8 ZI 35020 Tribano (PD) Italy

Tel. +39 049 9588611 Fax +39 049 9588676

info@mta-it.com www.mta-it.com

MTA is represented in over 80 countries worldwide. For information concerning your nearest MTA representative please contact M.T.A. S.p.A.

The continuous improvement of MTA's products can cause some variations in the information herein even without prior notice. Reproduction in whole or in part is forbidden.

MTA France S.A.

Tel: +33 04 7249 8989 www.mtafrance.fr

MTA Deutschland GmbH

Tel: +49 (2157) 12402 - 0 www.mta.de

Novair-MTA, S.A.U. (España)

Tel: +34 938 281 790 www.novair-mta.com

SC MTA ROMÂNIA Srl

Tel: +40 723 022023 www.mta-it.ro

MTA USA, LLC

Tel: +1 716 693 8651 www.mta-usa.com

MTA Australasia Pty Ltd

Tel: +61 1300 304 177 www.mta-au.com









